

Home Search Collections Journals About Contact us My IOPscience

Cosmic ray spectra in Nambu-Goldstone dark matter models

This article has been downloaded from IOPscience. Please scroll down to see the full text article. JHEP11(2009)120

(http://iopscience.iop.org/1126-6708/2009/11/120)

The Table of Contents and more related content is available

Download details: IP Address: 80.92.225.132 The article was downloaded on 01/04/2010 at 13:29

Please note that terms and conditions apply.

PUBLISHED BY IOP PUBLISHING FOR SISSA

RECEIVED: October 5, 2009 ACCEPTED: October 22, 2009 PUBLISHED: November 27, 2009

Cosmic ray spectra in Nambu-Goldstone dark matter models

Masahiro Ibe, a Hitoshi Murayama, b,c,d Satoshi Shirai d,e and Tsutomu T. Yanagida d,e
^a SLAC National Accelerator Laboratory,
Menlo Park, CA 94025, U.S.A.
^b Department of Physics, University of California,
Berkeley, CA 94720, U.S.A.
^c Theoretical Physics Group, LBNL,
Berkeley, CA 94720, U.S.A.
^d Institute for the Physics and Mathematics of the Universe, University of Tokyo,
Kashiwa 277-8568, Japan
^e Department of Physics, University of Tokyo,
Tokyo 113-0033, Japan
E-mail: mibe@uci.edu, hitoshi.murayama@ipmu.jp,
shirai@hep-th.phys.s.u-tokyo.ac.jp, tsutomu.tyanagida@ipmu.jp
A PETRACT: We discuss the cosmic ray spectra in annihilating/decaying Namhu Coldston

ABSTRACT: We discuss the cosmic ray spectra in annihilating/decaying Nambu-Goldstone dark matter models. The recent observed positron/electron excesses at PAMELA and Fermi experiments are well fitted by the dark matter with a mass of 3 TeV for the annihilating model, while with a mass of 6 TeV for the decaying model. We also show that the Nambu-Goldstone dark matter models predict a distinctive gamma-ray spectrum in a certain parameter space.

KEYWORDS: Cosmology of Theories beyond the SM, Beyond Standard Model, Supersymmetric Standard Model

ARXIV EPRINT: 0908.3530



Contents

1	Intr	oduct	ion	1	
2	Nambu-Goldstone dark matter				
	2.1	Nambu-Goldstone dark matter, flaton, and R-axion			
		2.1.1	SUSY breaking sector	3	
		2.1.2	Mass spectrum of S_0 multiplet	4	
		2.1.3	Mass spectrum of S_a and M_a multiplets	6	
		2.1.4	Flaton decay	7	
2.2 Symmetry and stability of dark matter				8	
		2.2.1	Stability and accidental symmetry	8	
		2.2.2	Decaying dark matter	10	
2.3 Dark matter density				11	
		2.3.1	Annihilation cross section via flaton resonance	11	
		2.3.2	Required cross section	11	
		2.3.3	Constraints on SUSY breaking scale	13	
3	\cos	mic ra	y spectra in Nambu-Goldstone dark matter	14	
	3.1	The e	lectron/positron excesses from the Nambu-Goldstone dark matter	15	
	3.2 Flaton decays into SSM particles				
	3.3 Gamma-ray and antiproton spectrum with a gluino mode				

1 Introduction

Recent observations of the PAMELA [1], ATIC [2], PPB-BETS [3], and Fermi [4] experiments strongly suggest the existence of a new source of positron/electron fluxes. The most interesting candidate of the new source is the dark matter with a mass in the TeV range annihilating or decaying into the visible particles which result in the positrons/electrons [5]. Especially, the Fermi experiment has released data on the electron/positron spectrum from 20 GeV up to 1 TeV [4], where the spectrum falls as $E^{-3.0}$. As reported in refs. [6–8] the data can be well fitted by the dark matter which mainly annihilates/decays into a pair of light scalars each of which subsequently decays into a pair of electrons or muons.¹

From the theoretical point of view, it is always motivated to relate the identity of the dark matter with the new physics which is anticipated from other motivations [11]. Among them, one of the most motivated new physics is the supersymmetric standard model (SSM) which is expected as a solution to the hierarchy problem. In the SSM, the

¹The earlier works on the cosmic ray spectra before the Fermi data in the presence of the light scalars decaying into the light lepton pairs can be found in ref. [9, 10].

stable lightest supersymmetric particle (LSP) is a candidate of the dark matter. The LSP interpretation with a mass in the TeV range [12, 13], however, implies that the masses of the other supersymmetric particles are much heavier than a TeV, which diminishes the significance of the SSM as a successful solution to the hierarchy problem. Besides, such a heavy LSP interpretation can be falsified rather easily, once the supersymmetric particles are discovered in hundreds GeV range at the coming LHC experiments.

The attempt to relate the dark matter to the supersymmetric models, however, should not be necessarily confined to the LSP dark matter scenarios. In fact, the SSM always requires other new physics, the supersymmetry breaking sector which may include a stable particle as a candidate of the dark matter. The idea of the Nambu-Goldstone dark matter developed in ref. [14] is one of the realization of the dark matter in a supersymmetry breaking sector. There, the dark matter is interpreted as a pseudo-Nambu-Goldstone boson in a supersymmetry breaking sector so that the mass of the dark matter is in the TeV range out of the dynamics of supersymmetry breaking at tens to hundreds TeV range.

In an explicit example of the Nambu-Goldstone dark matter scenario given in ref. [14], we considered the model where the dark matter annihilates into a pair of the light pseudo scalars, the R-axions, via a narrow resonance, the flaton, which leads to the right amount of the dark matter. Furthermore, for the R-axion mainly decaying into a pair of electrons or muons, the final state of the dark matter is the four electrons or muons, which are favored to explain the positron/electron spectrum observed by Fermi experiment.

The most prominent difference of the Nambu-Goldstone dark matter model from the other dark matter models which explain the observed positron/electron excesses is that the Nambu-Goldstone dark matter model is strongly interrelated to the physics of the SSM. That is, in the Nambu-Goldstone dark matter scenario, it is difficult for the supersymmetry breaking to be much higher than tens to hundreds TeV. This restriction suggests that the supersymmetry breaking effects should be mediated to the SSM sector at the low energy scale, i.e., the model requires the gauge mediation mechanism [15]. Thus, the dark matter interactions with the SSM particles are determined along with the gauge mediation effects. With the interrelation to the SSM physics, the Nambu-Goldstone dark matter model has a distinctive prediction on such as a gamma-ray spectrum and an antiproton flux in cosmic ray.

In this paper, we discuss the cosmic ray spectra in the Nambu-Goldstone dark matter scenario based on the explicit model in ref. [14]. As we will show, the Nambu-Goldstone dark matter model fits to the recently observed positron/electron excesses in both the annihilating and the decaying dark matter scenarios. Furthermore, we show that the model gives a distinctive prediction on a gamma-ray spectrum for a certain parameter space, which comes from the finite annihilation/decay rates of the dark matter into a pair of gluinos.

The organization of the paper is as follows. In section 2, we summarize the explicit example of the NDGM model in ref. [14]. There, we also derive conditions so that the dark matter density is consistent with the observed dark matter density. In section 3, we show how well the model fits the observed fluxes in both the annihilating/decaying dark matter scenarios. We also demonstrate how the modes into the SSM particles affect the gamma-ray spectrum.

2 Nambu-Goldstone dark matter

In this section, we review a model of the Nambu-Goldstone dark matter model [14] which is based on a vector-like SUSY breaking model in ref. [16]. In the model, the dark matters are interpreted as pseudo Nambu-Goldstone bosons which result from spontaneous breaking of the approximate global symmetry in the vector-like SUSY breaking model.

2.1 Nambu-Goldstone dark matter, flaton, and R-axion

The key ingredients of the model are the light flaton which corresponds to the so-called pseudo moduli of the SUSY breaking model, and the R-axion which is a pseudo Nambu-Goldstone boson resulting from spontaneous R-symmetry breaking. In the followings, we overview the relevant properties of those particles.

2.1.1 SUSY breaking sector

The vector-like SUSY breaking model is based on an SU(2) gauge theory with four fundamental representation fields $Q_i(i = 1, \dots, 4)$ and six singlet fields $S_{ij} = -S_{ji}$ $(i, j = 1, \dots, 4)$. In this model, the SUSY is dynamically broken when the Q's and S's couple in the superpotential,

$$W = \lambda_{ij} S_{ij} Q_i Q_j, \ (i < j), \tag{2.1}$$

where λ_{ij} denote coupling constants. The maximal global symmetry this model may have is SU(4) \simeq SO(6) symmetry which requires $\lambda_{ij} = \lambda$. The SUSY is broken as a result of the tension between the *F*-term conditions of *S*'s and *Q*'s. That is, the *F*-term conditions of S_{ij} , $\partial W/\partial S_{ij} = \lambda_{ij}Q_iQ_j = 0$, contradict with the quantum modified constraint Pf $(M_{ij}) = \Lambda_{dyn}^2$ where M_{ij} denote composite gauge singlets made from Q_iQ_j .

Below the dynamical scale Λ_{dyn} , the model is described by the light degrees of freedom, M_A and S_A , (A = 1 - 6), with a quantum modified constraint,

2

$$\sum_{A=1-6} M_A^2 = \Lambda_{\rm dyn}^2.$$
 (2.2)

Here, we have assumed that the effective composite operators M_A are canonically normalized. Notice that the above quantum modified constraint breaks the global SU(4) \simeq SO(6) symmetry into $SP(2) \simeq$ SO(5) symmetry. Thus, when the model possesses the SO(6) symmetry approximately, the Nambu-Goldstone bosons appear as the result of the quantum modified constraint. Furthermore, the Nambu-Goldstone bosons have a long lifetime when an appropriate subgroup of SO(5) is almost exact. (We will discuss more on the stability and the global symmetry in the next section.) In this way, we realize a model with the Nambu-Goldstone dark matter with mass in the TeV range out of physics of tens to hundreds TeV range.

To make the discussion concrete, for a while, let us assume that the SUSY breaking sector possesses an $SO(5) \subset SO(6)$ global symmetry and rearrange the tree-level interaction

eq. (2.1) so that the SO(5) symmetry is manifest;

$$W = \lambda S_0(QQ)_0 + \lambda' \sum_{a=1-5} S_a(QQ)_a ,$$

= $\lambda \Lambda_{\rm dyn} S_0 M_0 + \lambda' \sum_{a=1-5} \Lambda_{\rm dyn} S_a M_a .$ (2.3)

In the second line, we rewrite the superpotential by using the low energy field M_A .² We further assume $\lambda < \lambda'$ and assume that the model possesses the SO(6) symmetry in the limit of $\lambda \to \lambda'$. Under these assumption, the Nambu-Goldstone bosons are charged under the SO(5) symmetry and are stable.

For later convenience, let us solve the quantum modified constraint explicitly by,

$$M_0 = \sqrt{\Lambda_{\rm dyn}^2 - \sum_{a=1-5} M_a^2}, \qquad (2.4)$$

and plug it into the effective superpotential in eq. (2.3);

$$W_{\rm eff} \simeq \lambda \,\Lambda_{\rm dyn}^2 S_0 - \sum_{a=1-5} \frac{\lambda}{2} \,S_0 M_a^2 + \sum_{a=1-5} \lambda' \,\Lambda_{\rm dyn} S_a M_a + O(M_a^4) \,. \tag{2.5}$$

From this expression, we see that the SUSY breaking vacuum is given by,

$$F_{S_0} = \lambda \Lambda_{\rm dyn}^2 , \quad S_a = 0 , \quad M_a = 0 .$$
 (2.6)

2.1.2 Mass spectrum of S₀ multiplet

Around the vacuum in eq. (2.6), the tree-level potential in the S_0 direction is flat, and the masses of the S_0 multiplets can be significantly lighter than the dynamical scale.³ As discussed in ref. [14], this is a quite favorable feature to account for the observed dark matter density. The annihilation cross section of the Nambu-Goldstone dark matter with a mass in the TeV range is generically too small to explain the observed dark matter density (see ref. [14] for general discussion). In this model, however, the annihilation cross section is enhanced by a narrow resonance which is served by the flaton, a radial component of S_0 . It should be noted that, for that purpose, the R-symmetry must be broken so that the dark matters with R-charge zero annihilate through the flaton resonance with R-charge two.

In ref. [14], we considered the model with spontaneous R-symmetry breaking. The spontaneous R-symmetry breaking is caused by effects of higher dimensional operators of S_0 in the Kähler potential,

$$K = |S_0|^2 + \frac{|S_0|^4}{4\Lambda_4^2} - \frac{|S_0|^6}{9\Lambda_6^4} + \cdots, \qquad (2.7)$$

where Λ 's denote the dimensionful parameters and the ellipsis denotes the higher dimensional terms of S_0 . The above Kähler potential provides an effective description of a quite

²In the second line, we neglected order one coefficients of each term.

³The fermion components of S_0 corresponds to the spin one half component of the gravitino.

general class of the models with spontaneous breaking of the R-symmetry breaking. Especially, when the above Kähler potential results from radiative corrections from physics at the scale $\Lambda_{\rm dyn}$, the dimensionful parameters are expected to be,

$$\frac{1}{\Lambda_4^2} = \frac{c_4^2}{16\pi^2} \frac{1}{\Lambda_{\rm dyn}^2}, \quad \frac{1}{\Lambda_6^4} = \frac{c_6^2}{16\pi^2} \frac{1}{\Lambda_{\rm dyn}^4}, \tag{2.8}$$

where dimensionless coefficients $c_{4,6}$ are of the order of unity (see ref. [14] for an explicit model with R-symmetry breaking). From this Kähler potential, the R-symmetry is spontaneously broken by the vacuum expectation value of the scalar component of S_0 ;

$$\langle S_0 \rangle = \frac{1}{\sqrt{2}} \frac{\Lambda_6^2}{\Lambda_4} = \frac{1}{\sqrt{2}} \frac{c_4}{c_6} \Lambda_{\rm dyn} = \frac{1}{\sqrt{2}} f_R, \qquad (2.9)$$

where we have introduced the R-symmetry breaking scale $f_R = O(\Lambda_{dyn})$.

Now let us consider the masses of the scalar components of S_0 . At this vacuum, the scalar component of S_0 is decomposed into the flaton s and the R-axion a by,

$$S_0 = \frac{1}{\sqrt{2}} (f_R + s) e^{ia/f_R}.$$
(2.10)

Then, the mass of the flaton is given by,

$$m_s = 4\sqrt{2} \frac{\lambda \Lambda_{\rm dyn}^2 \Lambda_4^3}{(4\Lambda_4^4 + \Lambda_6^4)} \simeq \sqrt{2} \frac{\lambda \Lambda_{\rm dyn}^2}{\Lambda_4} \simeq \sqrt{2} \frac{c_4}{4\pi} \lambda \Lambda_{\rm dyn}, \qquad (2.11)$$

where we have used $F_{S_0} = \lambda \Lambda_{dyn}^2$ and assumed eq. (2.8) with $c_4 = c_6 = O(1)$. Therefore, the flaton can be in the TeV range for $\lambda \sim 1$ and $c_4 \sim 1$, which is a crucial property for the flaton to make the narrow resonance appropriate for the dark matter annihilation.⁴

The R-axion mass, on the other hand, can be much more suppressed, since it is a pseudo-Goldstone boson of the spontaneous R-symmetry breaking. For example, when explicit breaking of the R-symmetry mainly comes from the constant term in the superpotential,⁵ the R-axion acquires a small mass [17],

$$m_{\rm axion}^2 \sim \frac{m_{3/2} F_{S_0}}{f_R}.$$
 (2.12)

This mass is in a MeV range for $f_R \simeq \sqrt{F_{S_0}} \simeq 30 \text{ TeV}$ and $m_{3/2} \simeq 1 \text{ eV}$, for example.

The most interesting feature of the R-axion in the above mass range is that it mainly decays into an electron pair [18]. Therefore, the dark matter which annihilates (or decays) into a pair of the R-axions ends up with the final states with four electrons. In section 3, we see that the four electron final states of the dark matter annihilation or decay are favorable

⁴Even for large couplings, λ , $c_{4,6}$, there is a possibility that the model involves a "light" flaton of a mass in the TeV range, although those models are incalculable.

⁵In this study, we assume that the messenger sector of the gauge mediation also respects the R-symmetry. Otherwise, the radiative correction to the Kähler potential of S_0 from the messenger sector gives rise to the dominant contribution to the R-axion mass. The R-breaking mass from the Higgs sector, on the other hand, is smaller than the one in eq. (2.12), even if the so-called μ -term does not respect the R-symmetry.

to explain the positron/electron spectra. Notice that there is a lower limit on the decay constant f_R of the axion-like particles which mainly decay into pairs of electrons from the beam-dump experiments [19];

$$f_R \gtrsim 10 \,\mathrm{TeV} \times \left(\frac{m_a}{1 \,\mathrm{MeV}}\right)^{1/2} \quad \text{for } 1 \,\mathrm{MeV} \lesssim m_a \lesssim 100 \,\mathrm{MeV}.$$
 (2.13)

On the other hand, as we will see in section 2.3, the right amount of dark matter requires $f_R \simeq 30 \text{ TeV}$. Thus, the R-axion decaying into a electron pair in Nambu-Goldstone dark matter models is consistent with the constraint from the beam-dump experiment (see for example ref. [20] for detailed constraints on the axion-like particles).

One may also consider explicit R-symmetry breaking by higher dimensional terms which are suppressed by some mass scale, M_* , such as a quartic term S_0^4/M_* .⁶ With this breaking term, the R-axion mass in hundreds MeV range is realized for $f_R \simeq 30$ TeV and $M_* \simeq 10^{16-17}$ GeV. In this case, the R-axion mainly decays into a pair of muons. In the following analyses, we consider the R-axion of a mass in both a MeV range and hundreds MeV range.

2.1.3 Mass spectrum of S_a and M_a multiplets

We now consider the spectrum of other light particles, S_a and M_a . From the superpotential eq. (2.5), the fermion components of S_a and M_a obtain masses of $O(\lambda \Lambda_{dyn})$. Scalar masses, on the other hand, comes from the scalar potential,

$$V = |\lambda' \Lambda_{\rm dyn} M_a|^2 + \left|\lambda \Lambda_{\rm dyn}^2 - \frac{\lambda}{2} M_a^2\right|^2 + |\lambda S_0 M_a + \lambda' \Lambda_{\rm dyn} S_a|^2,$$

$$= \frac{1}{2} \left((\lambda'^2 - \lambda^2) \Lambda_{\rm dyn}^2 + \frac{\lambda^2}{2} (s + f_R)^2 \right) x_m^2 + \frac{1}{2} \left((\lambda'^2 + \lambda^2) \Lambda_{\rm dyn}^2 + \frac{\lambda^2}{2} (s + f_R)^2 \right) y_m^2 + \frac{1}{2} \lambda'^2 \Lambda_{\rm dyn}^2 x_s^2 + \frac{1}{2} \lambda'^2 \Lambda_{\rm dyn}^2 y_s^2 + \frac{\lambda \lambda'}{\sqrt{2}} \Lambda_{\rm dyn} (s + f_R) x_m x_s + \frac{\lambda \lambda'}{\sqrt{2}} \Lambda_{\rm dyn} (s + f_R) y_m y_s + \lambda^2 \Lambda_{\rm dyn}^4 + \frac{\lambda^2}{24} (x_m^2 + y_m^2)^2,$$
(2.14)

where we have decomposed the scalars by,

$$S_{a} = \frac{1}{\sqrt{2}} (x_{s} + i y_{s}) e^{ia/f_{R}},$$

$$M_{a} = \frac{1}{\sqrt{2}} (x_{m} + i y_{m}),$$
(2.15)

and suppressed the index of SO(5). Notice that the R-axion does not show up in the scalar interactions in this basis, and it only appears in the derivative couplings.

From the above potential, we find that the pseudo-Nambu-Goldstone mode resides not in (y_m, y_s) but in (x_m, x_s) and the eigenvalues of the squared mass matrix of (x_m, x_s) are

⁶Here, we assume Z_{6R} symmetry instead of the continuous R-symmetry. The main conclusion of this paper is not affected as long as the order of the discrete symmetry is high enough.

given by,

$$m_{\phi}^{2} = \frac{1}{2} \left(\operatorname{tr} M^{2} - \sqrt{(\operatorname{tr} M^{2})^{2} - 4 \det M^{2}} \right) = \frac{\det M^{2}}{m_{H}^{2}} \simeq \frac{(\lambda^{2} - \lambda^{2})\Lambda_{\mathrm{dyn}}^{4}}{\Lambda_{\mathrm{dyn}}^{2} + 2f_{R}^{2}}, \quad (2.16)$$

$$m_{H}^{2} = \frac{1}{2} \left(\operatorname{tr} M^{2} + \sqrt{(\operatorname{tr} M^{2})^{2} - 4 \det M^{2}} \right) \simeq \lambda^{2} \left(\Lambda_{\mathrm{dyn}}^{2} + \langle S_{0} \rangle^{2} \right), \qquad (2.17)$$

$$\operatorname{tr} M^{2} = (2\lambda^{\prime 2} - \lambda^{2})\Lambda_{\mathrm{dyn}}^{2} + \lambda^{2} \langle S_{0} \rangle^{2}, \qquad (2.18)$$

$$\det M^2 = \lambda^2 (\lambda^2 - \lambda^2) \Lambda_{\rm dyn}^4, \tag{2.19}$$

where the rightmost expressions of $m_{\phi,H}^2$ are valid for $\lambda \simeq \lambda'$. The eigen mode ϕ corresponds to the pseudo-Nambu-Gladstone boson of the approximate SO(6) symmetry, which becomes massless in the limit of an exact SO(6), i.e. $\lambda \to \lambda'$. The masses of (y_m, y_s) are, on the other hand, of $O(\lambda \Lambda_{dyn})$.

The R-axion interactions only appear in the kinetic terms. In the current basis, the R-axion interactions come from the kinetic terms of S_0 and S_a ,

$$\mathcal{L} = \frac{1}{2} (\partial a)^2 \left(1 + \frac{s}{f_R} \right)^2 + \frac{1}{2f_R^2} (\partial a)^2 (x_s^2 + y_s^2) + \frac{1}{f_R} \partial_\mu a (x_s \partial^\mu y_s - y_s \partial^\mu x_s).$$
(2.20)

Altogether, in the Nambu-Goldstone dark matter scenario (i.e., $\lambda' - \lambda \ll 1$), the light particle sector below O(10) TeV consists of the dark matter and the flaton in the TeV range, and the gravitino and the R-axion with much smaller masses, while the other components of S_a and M_a have masses of the order of the SUSY breaking scale, $\lambda^{1/2}\Lambda_{\rm dyn}$. The most relevant terms for the dark matter annihilation are, then, given by,

$$\mathcal{L}_{\rm int} = \frac{\lambda^2}{2} f_R \frac{m_{\phi}^2}{m_H^2 - m_{\phi}^2} s \,\phi^2 + \frac{1}{2} (\partial a)^2 \left(1 + \frac{s}{f_R}\right)^2,\tag{2.21}$$

where the first term comes from the scalar potential in eq. (2.14), while the second term comes from eq. (2.20).

2.1.4 Flaton decay

Now let us discuss the decay of flaton which is important to estimate the dark matter annihilation via the s-channel exchange of the flaton. First, we consider the decay mode into a pair of the R-axions. The relevant interactions for the decay come form the first term in eq. (2.21), and the decay rate into a pair of the R-axion is given by,

$$\Gamma_{s \to aa}/m_s = \frac{1}{32\pi} \frac{m_s^2}{f_R^2} \simeq 4 \times 10^{-4} \left(\frac{m_s}{6 \,\text{TeV}}\right)^2 \left(\frac{30 \,\text{TeV}}{f_R}\right)^2,\tag{2.22}$$

where we have neglected the mass of the R-axion and taken the final state velocity to be $\beta_f = 1$.

Next, we consider the flaton decay into a pair of the dark matter. The relevant interaction term is given in eq. (2.21) and the resultant decay rate is given by,

$$\Gamma_{s \to \phi \phi}/m_s = \frac{\beta_{\phi}}{32\pi} \frac{\lambda^4 f_R^2}{m_s^2} \left(\frac{m_{\phi}^2}{m_H^2 - m_{\phi}^2}\right)^2, \qquad (2.23)$$

where β_{ϕ} denotes the size of the velocity of the dark matter. Notice that the value of $\Gamma_{s\to\phi\phi}/\beta_{\phi}$ is well-defined even in the unphysical region, i.e., $2m_{\phi} > m_s$. As a result, we find that $\Gamma_{s\to\phi\phi}/\beta_{\phi}$ is suppressed compared with $\Gamma_{s\to aa}$,

$$\Gamma_{s \to \phi \phi}/m_s \simeq \frac{\beta_\phi}{512\pi} \left(\frac{\lambda f_R}{m_H}\right)^4 \frac{m_s^2}{f_R^2} \simeq \frac{\beta_\phi}{512\pi} \left(\frac{f_R^2}{\Lambda_{\rm dyn}^2 + 2f_R^2}\right)^2 \frac{m_s^2}{f_R^2},\tag{2.24}$$

where we have used $m_{\phi} \simeq m_s/2$ and $m_H \gg m_{\phi}$.

As we will see in section 3.2, the flaton also decays into a pair of the SSM particles, which are roughly suppressed by the mass ratio squared of the SSM fields and the flaton compared with the R-axion mode. Thus, to determine the dark matter density, it is good enough to consider the decay into the R-axion. Since we are mainly interested in the R-axion of a mass in a MeV or hundreds MeV range, the R-axion in the final state eventually decays into pairs of electrons or muons. Therefore, the dark matter annihilation ends up with the final state with four electrons or four muons.

Put it all together, we obtain the flaton decay width at $E_{\rm CM} \simeq m_s$,

$$\Gamma_s(E_{\rm CM}) = \Gamma_{s \to aa} + \Gamma_{s \to \phi\phi} + \cdots .$$
(2.25)

where $E_{\rm CM} > 2m_{\phi}$, and the ellipses denotes the modes into the SSM particles (see section 3.2). In the following analysis, we approximate the above decay rate by,

$$\Gamma_s(E_{\rm CM}) \simeq \Gamma_s(m_s) \simeq \Gamma_{s \to aa},$$
(2.26)

since the other modes are subdominant for $E_{\rm CM} \simeq m_s$.

2.2 Symmetry and stability of dark matter

So far, we have assumed that the SO(5) global symmetry out of the maximal SO(6) is exact and the dark matter is completely stable. This symmetry has been imposed by hand to make the dark matter stable. Although there is nothing wrong with this assumption, it is more attractive if the stability of the dark matter is assured by symmetries which are imposed by other reasons than the stability of the dark matter. In this section, we show that the present model can have such an accidental symmetry by which the stability of the dark matter is achieved. Once the stability is assured by an accidental symmetry, the dark matter decays only through higher dimensional interactions which do not respect the accidental symmetry. As we will see in the following sections, the lifetime of the dark matter is long enough, and furthermore, the lifetime can be in an appropriate range to explain the observed positron/electron excesses.

2.2.1 Stability and accidental symmetry

In the SUSY breaking model discussed above, we may take a U(1) subgroup of the global SU(4) symmetry a gauge symmetry. As discussed in ref. [14], the SUSY breaking model with such a U(1) gauge symmetry ensures spontaneous R-symmetry breaking in certain parameter space (see also ref. [21]).⁷

⁷The introduction of the U(1) gauge symmetry solves the domain wall problem in the original vector-like SUSY breaking model in ref. [16].

We assign the U(1) charges to the fundamental fields; $Q_1(1/2)$, $Q_2(1/2)$, $Q_3(-1/2)$ and $Q_4(-1/2)$, which corresponds to; $M_{12}(1)$, $M_{34}(-1)$, while other mesons are neutral. The charges of the singlets S's are assigned so that the interaction in eq. (2.1) is consistent with the U(1) symmetry. In this case, the low-energy effective superpotential of the gauged IYIT model is given by

$$W = \lambda S_+ M_- + \lambda S_- M_+ + \lambda_a S_a M_a , \qquad (2.27)$$

with the quantum constraint $2M_+M_- + M_aM_a = \Lambda_{dyn}^2$. Here, the subscript *a* runs a = 1-4, and M_{\pm} corresponds to M_{12} and M_{34} , respectively. For $\lambda < \lambda_a$, the quantum constraint is satisfied by $2M_+M_- = \Lambda_{dyn}^2$, and the U(1) gauge symmetry is broken down spontaneously.

Notably, with just the introduction of the U(1) gauge symmetry, the model now has an accidental symmetry which assures the stability of the dark matter under the gauge symmetries and the R-symmetry. Here, let us remind ourselves that none of these interactions are imposed to assure the stability of the dark matter.

Under the above symmetries, the lowest dimensional interactions in the superpotential are those in eq. (2.1), and the second lowest dimensional interactions are suppressed by some high mass scale M_*^2 , such as terms in the superpotential, SQ^4/M_*^2 . Here, we are assuming the R-charge assignment; S(2) and Q(0) (see discussion at the end of this section). As a result, the model possesses an accidental global U(1) symmetry, at the energy scale much lower than M_* , with the charge assignment; S(2) and Q(-1), which is in terms of the low energy fields; S(2) and M(-2). This symmetry is broken down to a discrete Z_4 symmetry by an anomaly to the SP(1) dynamics. Altogether, in the low energy theory, the model has an accidental Z_4 symmetry (which is effectively a Z_2 symmetry in terms of the low energy effective fields, S's and M's).

After spontaneous SUSY breaking, the R-symmetry and the U(1) gauge symmetry are broken spontaneously by the vacuum condition $2M_+M_- = \Lambda_{\rm dyn}^2$ and $S_+S_- \neq 0$. Then, an appropriate combination of the accidental Z_4 symmetry and the U(1) gauge symmetry remains unbroken at the above vacuum. Concretely, a rotation under the U(1) gauge symmetry by an angle π on M_{\pm} is cancelled by a change of signs of M_{\pm} under the Z_4 symmetry, while the dark matters change signs under this unbroken combination. Therefore, there is an accidental Z_4 symmetry at the vacuum, under which the dark matter changes sign.

Put it all together, in the SUSY breaking model with the U(1) gauge symmetry, the dark matter stability is assured by the accidental Z_4 symmetry which results from the gauge symmetries and the R-symmetry. The lowest dimensional interactions which break the Z_4 symmetry are suppressed by some high mass scale M_*^2 , and hence, the lifetime of the dark matter decaying via the symmetry breaking interactions is much longer than the age of the universe. Furthermore, as we will see below, the lifetime of the dark matter by the decay via the lowest dimensional symmetry breaking terms is in an appropriate range to explain the observed positron/electron spectra.

2.2.2 Decaying dark matter

The lowest dimensional interactions which violate the accidental Z_4 symmetry are, for example, given by the following terms in Kähler potential,

$$K = c_0 \sum Q_i Q_j = c \Lambda_{\text{dyn}} \sum_{a=1-4} M_a, \qquad (2.28)$$

which respect gauge symmetries as well as the R-symmetry. Here, we have omitted flavor indices of dimensionless coefficients, c_0 and c, and rewritten the operators in terms of the low energy fields in the rightmost expression. Notice that the above operators have physical effects only through supergravity, and hence, the effects are suppressed by the Planck scale $M_* \simeq M_{\rm PL} \simeq 2.4 \times 10^{18} \,\text{GeV}.$

In supergravity, the above terms result in mass mixings between the flaton and the Nambu-Goldstone dark matters,

$$\delta V = \frac{c}{\sqrt{2}} \left(\frac{\Lambda_{\rm dyn}}{M_{\rm PL}}\right)^2 \left(\frac{f_R}{\Lambda_{\rm dyn}}\right) \left(\lambda \Lambda_{\rm dyn}\right)^2 x_m s = \delta m^2 x_m s, \qquad (2.29)$$

and the mixing angles are given by,

$$\varepsilon \simeq \frac{\delta m^2}{m_s^2 - m_\phi^2} = \frac{\delta m^2}{3m_\phi^2},\tag{2.30}$$

where we have omitted flavor indices of the dark matters again and used $m_s \simeq 2m_{\phi}$ in the final expression. With these mixings, the dark matters decay in a similar way of the flaton discussed in section 2.1.4,⁸ and the main decay mode is that into the R-axion pair and the lifetime is given by,

$$\tau_{\rm DM} \simeq 3 \times 10^{27} \,\mathrm{sec} \times \left(\frac{1}{c}\right)^2 \left(\frac{3}{\lambda}\right)^4 \left(\frac{30 \,\mathrm{TeV}}{\Lambda_{\rm dyn}}\right)^6 \left(\frac{m_\phi}{6 \,\mathrm{TeV}}\right).$$
(2.31)

Here, we have taken $f_R \simeq \Lambda_{dyn}$ for simplicity. As a result, the lifetime of the dark matter is much longer than the age of the universe.

Before closing this section, let us comment on how accidental the above "accidental" symmetry is. In the above discussion, we have assigned R-charges S(2) and Q(0), so that the R-symmetry forbids the Z_4 breaking terms suppressed by a factor of M_*^{-1} , while allowing the breaking terms suppressed by M_*^{-2} as given in eq. (2.28). With this charge assignment, however, linear terms of S_a in a superpotential are still consistent with all the other symmetries than the "accidental" Z_4 , while they break the "accidental" Z_4 symmetry. Thus, strictly speaking, the Z_4 symmetry is hard broken, and hence, it cannot be an accidental symmetry. To avoid this problem, one may consider another charge assignment of the R-symmetry; S(2/5) and Q(4/5). Under this charge assignment, the linear terms of S's are forbidden and the lowest Z_4 breaking terms are given by S^5/M_*^2 , which result

⁸With the above symmetry breaking term, the dark matter decays into the MSSM particles with the same suppression factor $M_{\rm PL}^2$. The branching ratios of those modes, however, are of $O(m_{\phi}^6/\Lambda_{\rm dyn}^6)$ and highly suppressed.

in similar mass mixings between the dark matter and the flaton given in eq. (2.30). In this way, we may have a truly accidental Z_4 symmetry which is the outcome of the gauge symmetries and the R-symmetry.⁹

2.3 Dark matter density

In this section, we discuss the parameter space which reproduces the observed dark matter density by the Nambu-Goldstone dark matter.

2.3.1 Annihilation cross section via flaton resonance

As derived in ref. [14], the annihilation cross section of the dark matter into a pair of the R-axion via the flaton resonance is given by,

$$\sigma v_{\rm rel} = \frac{v_{\rm rel}}{32\pi} \frac{\beta_f}{\beta_\phi} \left(\frac{m_\phi^2}{m_H^2 - m_\phi^2} \right)^2 \frac{\lambda^4 E_{\rm CM}^2}{(E_{\rm CM}^2 - m_s^2)^2 + m_s^2 \Gamma_s^2} \\ \simeq \frac{1}{64\pi} \left(\frac{m_\phi^2}{\Lambda_{\rm dyn}^2 + 2f_R^2} \right)^2 \frac{1}{m_\phi^2} \frac{1}{(\delta + v_{\rm rel}^2/4)^2 + \gamma_s^2}, \tag{2.32}$$

where the Γ_s and β_{ϕ} are defined at $E_{\rm CM} > 2m_{\phi}$. In the final expression, we have used the non-relativistic approximation,

$$E_{\rm CM}^2 = 4m_{\phi}^2 + m_{\phi}^2 v_{\rm rel}^2, \quad \beta_{\phi} = \sqrt{1 - 4m_{\phi}^2 / E_{\rm CM}^2}, \quad (2.33)$$

and introduced parameters δ and γ_s by,

$$m_s^2 = 4m_\phi^2 (1-\delta), \quad \gamma_s = \Gamma_s/m_s.$$
 (2.34)

Notice that the cross section does not depend on the parameter λ explicitly.

2.3.2 Required cross section

In the presence of the narrow resonance, the thermal history of the dark matter density is drastically changed from the usual thermal relic density without the resonance [22, 23]. As a result, the required annihilation cross section to account for the observed dark matter density [24] is different from the one for the non-resonant annihilation cross section,

$$\langle \sigma v_{\rm rel} \rangle \sim 10^{-9} \,\text{GeV}.$$
 (2.35)

Instead, in terms of the annihilation cross section at the zero temperature, the required annihilation cross section to obtain the correct abundance is given by [25],

$$\langle \sigma v_{\rm rel} \rangle |_{T=0} \sim 10^{-9} \,\mathrm{GeV}^{-2} \times \frac{x_b}{x_f}.$$
 (2.36)

⁹As an alternative solution, we may forbid the linear terms of S's by assuming a conformal symmetry in the limit of the vanishing gravitational interactions. Once the linear terms of S's are forbidden at the tree-level, they are not generated by any radiative corrections.

Here $x_f \simeq 30$ denotes the freeze-out parameter of the usual (non-resonant) thermal freezeout history, while the effective freeze-out parameter x_b is defined by,

$$\frac{1}{x_b} \simeq \frac{1}{\langle \sigma v_{\rm rel} \rangle |_{T=0}} \int_{x_f}^{\infty} \frac{\langle \sigma v_{\rm rel} \rangle}{x^2} \, dx.$$
(2.37)

For a well tuned and very narrow flaton, i.e. $|\delta|, \gamma_s \ll 1$, we found that the effective freeze-out parameter is fairly approximated by,

$$x_b^{-1} \simeq \frac{\delta^2 + \gamma_s^2}{\gamma_s} \left(\frac{\pi}{2} - \arctan\left[\frac{\delta}{\gamma_s}\right]\right).$$
 (2.38)

From this expression, we find the asymptotic behaviors of the effective freeze-out parameter as follows.

• Unphysical pole ($\delta > 0$), $\delta \ll \gamma_s \ll 10^{-1}$

$$x_b^{-1} \simeq \pi \,\gamma_s \,. \tag{2.39}$$

• Unphysical pole ($\delta > 0$), $\gamma_s \ll \delta \ll 10^{-1}$

$$x_b^{-1} \simeq 2 \ \delta \ . \tag{2.40}$$

• Physical pole ($\delta < 0$), $|\delta| \ll \gamma_s \ll 10^{-1}$

$$x_b^{-1} \simeq \pi \ \gamma_s \ . \tag{2.41}$$

• Physical pole ($\delta < 0$), $\gamma_s \ll |\delta| \ll 10^{-1}$

$$x_b^{-1} \simeq 2\pi \, \frac{\delta^2}{\gamma_s} \, . \tag{2.42}$$

Here, we have used $\arctan(1/x) = \pi/2 - \arctan(x)$ for x > 0 in eq. (2.40), and $\arctan(1/x) = -\pi/2 - \arctan(x)$ for x < 0 in eq. (2.40). Notice that the Breit-Wigner enhancement is realized for the first three cases, that is,

$$\langle \sigma v_{\rm rel} \rangle |_{T=0} \gg 10^{-9} \,{\rm GeV}^{-2} \;.$$
 (2.43)

while the late time cross section can be smaller than the non-resonant annihilation in the final case, i.e.,

$$\langle \sigma v_{\rm rel} \rangle |_{T=0} \ll 10^{-9} \,{\rm GeV}^{-2} \;.$$
 (2.44)

2.3.3 Constraints on SUSY breaking scale

Now let us compare the cross section of the Nambu-Goldstone dark matter via the narrow flaton resonance in eq. (2.32) and the required cross section in eq. (2.36). In the limit of $|\delta| \ll \gamma_s$ (see eqs. (2.39) and (2.41)), the required annihilation cross section in eq. (2.36) is reduced to,

$$\langle \sigma v_{\rm rel} \rangle |_{T=0} \sim 10^{-9} \,{\rm GeV}^{-2} \times \frac{1}{x_f \pi \gamma_s} \simeq 8 \times 10^{-9} \,{\rm GeV}^{-2} \times \frac{f_R^2}{x_f \, m_\phi^2} \,.$$
 (2.45)

Here, we have used the flaton decay rate in eq. (2.22). In the same limit, the predicted cross section in eq. (2.32) is

$$\langle \sigma v_{\rm rel} \rangle |_{T=0} \simeq \frac{1}{64\pi} \left(\frac{m_{\phi}^2}{\Lambda_{\rm dyn}^2 + 2f_R^2} \right)^2 \frac{1}{m_{\phi}^2} \frac{1}{\gamma_s^2} \simeq \frac{\pi f_R^4}{(\Lambda_{\rm dyn}^2 + 2f_R^2)^2 m_{\phi}^2},$$
 (2.46)

where, again, we have used γ_s in eq. (2.22).

First, we consider the case of the unphysical pole, $\delta > 0$. In this case, the require cross section decreases in δ^{-1} for a larger δ and in a region of $\delta > \gamma_s$, while the predicted cross section decreases in δ^{-2} . Therefore, in order for the predicted cross section meets the required value, the predicted cross section in the limit of $\delta \ll \gamma_s$ must be larger than the required one, i.e.,

$$\frac{\pi f_R^4}{(\Lambda_{\rm dyn}^2 + 2f_R^2)^2 m_\phi^2} > 8 \times 10^{-9} \,{\rm GeV}^{-2} \times \frac{f_R^2}{x_f \, m_\phi^2}.$$
(2.47)

Thus, for $x_f \simeq 30$, we find a constraint on f_R and Λ_{dyn} ,

$$f_R \lesssim 50 \,\mathrm{TeV} \times \left(1 + \frac{\Lambda_{\mathrm{dyn}}^2}{2f_R^2}\right)^{-1}.$$
 (2.48)

Notice that this bound is independent of the mass of the dark matter.

In figure 1, we showed the comparison between the predicted and the required cross sections for the unphysical pole for a given parameter set (Left). Here, we numerically solved the Boltzmann equation of the dark matter density. The figure shows that the predicted cross section satisfy the required value at $\delta \simeq 10^{-4}$ for $\Lambda_{\rm dyn} = f_R = 30$ TeV. For larger values of $\Lambda_{\rm dyn}$ and f_R , the predicted cross section is always smaller than the required one.

With the above constraint on Λ_{dyn} and f_R , we may derive an upper bound on the effective boost factor in the Breit-Wigner enhancement in the present model. The effective boost factor is given by,

$$BF = \frac{x_b}{x_f},\tag{2.49}$$

and, for a give value of γ_s , the factor is constraint from above by,

$$BF \lesssim \frac{1}{x_f \pi \gamma_s} = \frac{8f_R^2}{x_f m_{\phi}^2} \simeq 30 \times \left(\frac{30}{x_f}\right) \left(\frac{f_R}{30 \text{ TeV}}\right)^2 \left(\frac{3 \text{ TeV}}{m_{\phi}}\right)^2.$$
(2.50)

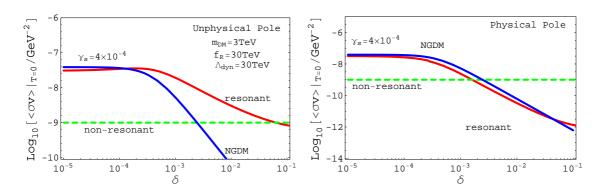


Figure 1. Left) The δ dependence of the required annihilation cross section at zero temperature from the observed dark matter density in the case of the unphysical pole (red line) for $\gamma_s = 4 \times 10^{-4}$. $m_{\phi} = 3 \text{ TeV}$, $\Lambda_{\text{dyn}} = 30 \text{ TeV}$ and $f_R = 30 \text{ TeV}$, which corresponds to The green line shows the required annihilation cross section in the usual thermal history. The blue line shows the predicted annihilation cross section for $m_{\phi} = 3 \text{ TeV}$, $\Lambda_{\text{dyn}} = 30 \text{ TeV}$ and $f_R = 30 \text{ TeV}$, which corresponds to $\gamma_s = 4 \times 10^{-4}$. Right) The required annihilation cross section in the case of the physical pole. In the figures, we have assumed $x_f = 30$.

As a result, we found that the effective boost factor cannot be significantly larger than O(10) in this Nambu-Goldstone dark matter model.¹⁰

Second, we consider the case with the physical pole, $\delta < 0$. In this case, both the predicted and the required cross section decreases in δ^{-2} in a region of $|\delta| > \gamma_s$. This means that the predicted cross section satisfies the required value only for a special value of $\Lambda_{\rm dyn}$ and f_R , i.e.

$$f_R \sim 50 \,\mathrm{TeV} \times \left(1 + \frac{\Lambda_{\mathrm{dyn}}^2}{2f_R^2}\right)^{-1}.$$
 (2.51)

Inversely, once $\Lambda_{\rm dyn}$ and f_R take these values, the predicted dark matter density is consistent with observation for a wide range of δ . In the right panel of figure 1, we compared the predicted and the required cross sections. The figure shows that the predicted cross section is consistent with the required cross section in a wide range of δ for $\Lambda_{\rm dyn} \simeq f_R \simeq 30 \,{\rm TeV}$.

Put it altogether, the both scenarios require the dynamical scale and the decay constant around $\Lambda_{\rm dyn} \simeq f_R \simeq 30$ TeV. From the analysis in the previous section 2, these leads to the SUSY breaking scale $F \simeq \lambda^{1/2} \times 30$ TeV. It should be noted, however, that there are O(1) ambiguities associated with the strong dynamics to relate the dynamical scale and the SUSY breaking scale, and hence, the SUSY breaking scale can be slightly different from this naive expectation.

3 Cosmic ray spectra in Nambu-Goldstone dark matter

In this section, we discuss the cosmic ray spectra in the Nambu-Goldstone dark matter scenario. As we have seen, the right amount of the dark matter density is achieved by

¹⁰See ref. [26] for protohalo constraints on the effective boost factor of the dark matter annihilation.

Mode	$m_{\rm DM}$	m_a	Decay of a	Lifetime/Boost factor
Decay	$5\mathrm{TeV}$	$250{ m MeV}$	$\mu^+\mu^-$	$1.5 \times 10^{26} \text{ sec}$
Decay	$1.5\mathrm{TeV}$	$5{ m MeV}$	e^+e^-	$5 \times 10^{26} \text{ sec}$
Annihilation	$2.5\mathrm{TeV}$	$250{ m MeV}$	$\mu^+\mu^-$	1500
Annihilation	$750{ m GeV}$	$5{ m MeV}$	e^+e^-	150

 Table 1. Setup of the DM decay and annihilation.

the annihilation process via the flaton resonance in the early universe. The cosmic ray spectra, on the other hand, depend on how the dark matters behave at the later time of the universe. In the Nambu-Goldstone dark matter scenario, we have two options for the behaviors at the later time. One option is the scenario with the enhanced annihilation and the other is the decaying dark matter. In the case of the annihilating dark matter, the annihilation cross section at the later universe is important. As we have seen, the unphysical flaton pole results in the Breit-Wigner enhancement, which greatly reduces the necessity of the astrophysical boost of the annihilation cross section. In the case of the annihilation cross section, and hence, scenario works well for both the physical and unphysical pole scenarios.

In the followings, we consider both options. As we will see, both options can fit the observed positron/electron spectrum. We further discuss the distinctive prediction on the gamma-ray spectrum, which comes from the finite annihilation/decay rates into the SSM particles.

3.1 The electron/positron excesses from the Nambu-Goldstone dark matter

We first consider the electron/positron spectra from the decay/annihilation of the Nambu-Goldstone dark matter with the final states consist of a pair of the R-axions which subsequently decay into pairs of electrons or muons.¹¹ The detailed parameter sets used for the decay/annihilation of the dark matter are given in table 3.1.

In figure 2, we show the predicted positron fraction (left) and the electron plus positron total flux (right). For the analysis on the propagation of the cosmic ray in the galaxy, we adopt the same set-up in ref. [30] based on refs. [31, 32], namely the MED diffusion model [33] and the NFW dark matter profile [34]. As for the electron and positron background, we borrowed the estimation given in refs. [35, 36], with a normalization factor $k_{\rm bg} = 0.65$. In the analysis of the positron fraction, we have taken into account the solar modulation effect in the current solar cycle [36], which affects the fraction in $E \leq 10 \text{ GeV}$. The figures show that the excesses observed in the PAMELA and FERMI experiments are nicely fitted by both the annihilation/decay scenario with either four electron or four muon final states.

¹¹Once the muon modes of the R-axion is open, the electron mode is negligible, and hence, we do not need to consider the final state with the mixed leptons $e^+e^-\mu^+\mu^-$.

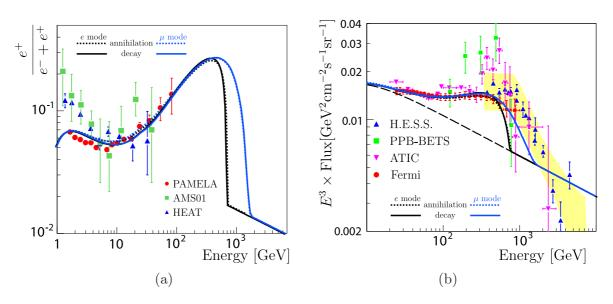


Figure 2. Cosmic ray signals in the present model. (a): positron fraction with experimental data [1, 27, 28]. (b): positron and electron fluxes with experimental data [2–4, 29]. The yellow zone shows a systematic error and the dashed line shows the background flux.

3.2 Flaton decays into SSM particles

In the above analysis, so far, we have considered that the dark matters mainly annihilate/decay into pairs of R-axions which eventually decay into muon or electron pairs. In the Nambu-Goldstone dark matter scenario, however, the interactions between the flaton and the SSM fields are not arbitrary but are fixed for a given gauge mediation mechanism. Thus, in the Nambu-Goldstone dark matter scenario, the SSM final states of the dark matter annihilation/decay are definitely determined for a given gauge mediation model, which gives the model a distinctive prediction on the gamma-ray spectrum.

The decay modes of the flaton into the SSM particles are given as follows. Since we are assuming the models with gauge mediation throughout the paper, the interactions between the flaton and the SSM fields are obtained along with the gauge mediation effects. For example, the effective coupling between the flaton and the gauginos is given by a Yukawa interaction;

$$\mathcal{L}_{\text{eff}} \simeq \frac{1}{2} \frac{\partial m_i}{\partial s} s \,\lambda^i \lambda^i + h.c., \tag{3.1}$$

where m_i denotes the gaugino mass and *i* runs the SSM gauge groups. For example, in a class of the so-called minimal gauge mediation [15], we obtain,

$$\frac{\partial m_i}{\partial s} = \frac{m_i}{f_R}.\tag{3.2}$$

In generic gauge mediation models, it is expected

$$\frac{\partial m_i}{\partial s} = c_g \frac{m_i}{f_R},\tag{3.3}$$

with an order one coefficient c_q .¹²

The coupling between the flaton and the sfermions and Higgs bosons are also obtained in a similar way;

$$\mathcal{L}_{\text{eff}} = \left. \frac{\partial m_{\tilde{f}}^2}{\partial s} \right|_{s=0} \times s \, \tilde{f}\tilde{f}, \tag{3.4}$$

and the model dependent coefficient $\partial m_{\tilde{f}}^2 / \partial s$ is again given by,

$$\left. \frac{\partial m_{\tilde{f}}^2}{\partial s} \right|_{s=0} = \frac{m_{\tilde{f}}^2}{f_R},\tag{3.5}$$

for the minimal gauge mediation model.

With these interactions, the flaton decays into a pair of the SSM particles. For instance, the decay rate into a pair of the gluinos are given by

$$\Gamma_{s \to \tilde{g}\tilde{g}} \simeq \frac{c_g^2}{4\pi} \left(\frac{m_{\tilde{g}}}{m_s}\right)^2 \frac{m_s^3}{f_R^2} \ . \tag{3.6}$$

Thus, when the gluino mass is close to that of the flaton, the branching ratio of the flaton into the gluino pairs can be sizable, which gives a non-trivial contribution to the gamma-ray spectrum.¹³

In the rest of this section, we demonstrate how the SSM modes affect the cosmic gamma-ray spectrum by concentrating on the effects of the sizable gluino branching fraction and take the gluino branching ratio,

$$\operatorname{Br}_{\tilde{g}} = \frac{\Gamma_{s \to \tilde{g}\tilde{g}}}{\Gamma_{s \to aa}} = 8c_g^2 \left(\frac{m_{\tilde{g}}}{m_s}\right)^2 \simeq 5.6 \times 10^{-2} \times c_g^2 \left(\frac{m_{\tilde{g}}}{500 \,\mathrm{GeV}}\right)^2 \left(\frac{6 \,\mathrm{TeV}}{m_s}\right)^2 \,, \qquad (3.7)$$

as a free parameter, which we assume is typically below 10 %.¹⁴ The following analysis can be extended straightforwardly to more detailed analysis on model by model basis for a given gauge mediation mechanism, although we do not peruse in this study.

3.3 Gamma-ray and antiproton spectrum with a gluino mode

The gamma-ray signals come from the final state radiation (FSR), inverse Compton scattering (ICS) and the fragmentations of the final states of the decay/annihilation of the dark matter. Especially, in the present model, the contribution from the final states with gluinos has characteristic feature in high-energy region. (As for the FSR and ICS contribution, see refs. [40, 41] and [42, 43], respectively)

In this study, we concentrate on the gamma-ray signal from the fragmentation of the gluino final states. As a demonstration, we assume that the branching ratio to the gluinos

¹²In a class of model based on the messenger sector [37], the coefficient c_g can be vanishing for a special value of f_R (see figure 4 in ref. [38]).

¹³Notice that the branching ratios into the gauge boson pairs are highly suppressed [39].

¹⁴In the decaying dark matter scenario, m_s in eq. (3.7) is replaced by m_{ϕ} .

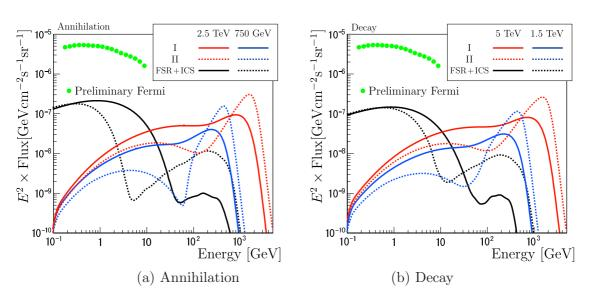



Figure 3. Gamma-ray signals in the present model with experimental data ($0^{\circ} \le \ell \le 360^{\circ}$, $10^{\circ} \le |b| \le 20^{\circ}$) [45]. I and II represent the SSM spectrum where $m_{\tilde{\chi}_1^0} = 100 \text{ GeV}$ and 450 GeV, respectively. FSR+ICS represents the contributions of the FSR and ICS of the electron and positron cosmic ray.

of the dark matter decay/annihilation is 5 %. Notice that the gamma-ray signal also depends on the decay mode of the gluino. Here, we assume that the sfermions are heavier than the gauginos, and consider two cases with $m_{\tilde{\chi}_1^0} = 100 \text{ GeV}$ and 450 GeV, while the gluino mass is fixed to $m_{\tilde{g}} = 500 \text{ GeV}$. For simplicity, we further assume the case that the gluino decays into only light quark pair q, \bar{q} and the neutralino $\tilde{\chi}_1^0$, and the neutralino $\tilde{\chi}_1^0$ decays into a gravitino and photon. In figure 3, the gamma-ray fluxes are shown. To estimate the fluxes, we have used the NFW profile and averaged the halo signal over the region $0^\circ \leq \ell \leq 360^\circ$, $10^\circ \leq |b| \leq 20^\circ$ For the annihilation case, we only include the halo component.¹⁵ In figure 3, we also show the FSR and ICS contributions from the electron and positron which come from the DM dominant annihilation/decay mode. We estimate the ICS component with the method discussed in ref. [43], using data of interstellar radiation field provided by the GALPROP collaboration [46], which is based on ref. [47].

In both cases, the DM signals are consistent with the current experiment data, and anomalous behavior of the gamma ray is expected around the DM mass for the annihilation cases or half for decay. This behavior comes from the hard component from the neutralino $\tilde{\chi}_1^0$ decay.

The gluino final states also raise the antiproton signal, which is severely constrained by the PAMELA experiment [48]. In figure 4, we show the ratio of antiproton which comes from signal and the background proton. In this analysis, we used the program PYTHIA [49] to obtain the fragmentation function of the final states into antiprotons. The analysis of the propagation of the antiproton is again based on that used in ref. [30]. The figure shows that the antiproton flux strongly depends on the diffusion models, and the shaded

¹⁵ As for extra-galactic gamma-ray, see e.g., ref. [44]



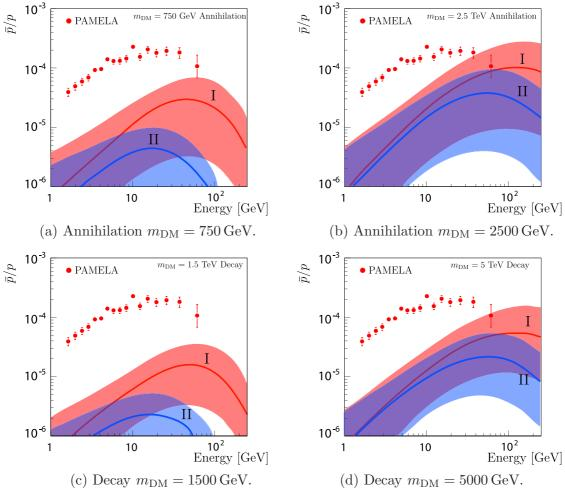


Figure 4. Antiproton signals in the present model with experimental data [48]. I and II represent the SSM spectrum where $m_{\tilde{\chi}_1^0} = 100 \,\text{GeV}$ and $450 \,\text{GeV}$, respectively.

region corresponds to the dependence on the diffusion model, with upper side of the region corresponds to the diffusion model MAX, under side MIN and the line MED in ref. [33]. The proton background is taken from ref. [50]. The larger antiproton fluxes in the case of "T" reflect the higher energy fractions of the quark pairs in the decay of the gluinos. We see the contradiction between the experiments and the signals in some diffusion models even for the 5 % branching ratio into the gluino final states.

As a result, we see that the antiproton flux provides very strong constraint on the model. For example, in the minimal gauge mediation, the branching fraction into the gluino final states are solely determined by the masses of the dark matter and the gluino, i.e. $c_g = 1$ in eq. (3.7). Thus, the strict constraint on the branching ratio leads to a strict constraint on the mass of the gluino which is an important parameter for the SUSY search at the coming LHC experiments. Therefore, the Nambu-Goldstone dark matter scenario can be investigated with the interplay between the cosmic-ray experiments as well as the direct SUSY search at the LHC experiment.

Acknowledgments

The work of M. I. was supported by the U.S. Department of Energy under contract number DE-AC02-76SF00515. The work of H.M. and T.T.Y. was supported in part by World Premier International Research Center Initiative (WPI Initiative), MEXT, Japan. The work of H.M. was also supported in part by the U.S. DOE under Contract DE-AC03-76SF00098, and in part by the NSF under grant PHY-04-57315. The work of SS is supported in part by JSPS Research Fellowships for Young Scientists.

References

- PAMELA collaboration, O. Adriani et al., An anomalous positron abundance in cosmic rays with energies 1.5.100 GeV, Nature 458 (2009) 607 [arXiv:0810.4995] [SPIRES].
- J. Chang et al., An excess of cosmic ray electrons at energies of 300.800 GeV, Nature 456 (2008) 362 [SPIRES].
- [3] PPB-BETS collaboration, S. Torii et al., *High-energy electron observations by PPB-BETS flight in Antarctica*, arXiv:0809.0760 [SPIRES].
- [4] THEFERMI LAT collaboration, A.A. Abdo et al., Measurement of the cosmic ray e⁺ plus e⁻ spectrum from 20 GeV to 1 TeV with the Fermi Large Area Telescope, Phys. Rev. Lett. 102 (2009) 181101 [arXiv:0905.0025] [SPIRES].
- [5] For a review, see, e.g., L. Bergstrom, Dark matter candidates, New J. Phys. 11 (2009) 105006 [arXiv:0903.4849] [SPIRES] and references therein.
- [6] H. Murayama, The LHC and cosmology, talk at 2009APS April Meeting, May 2–5, Denver, Colorado, U.S.A. (2009).
- [7] L. Bergstrom, J. Edsjo and G. Zaharijas, Dark matter interpretation of recent electron and positron data, Phys. Rev. Lett. 103 (2009) 031103 [arXiv:0905.0333] [SPIRES].
- [8] P. Meade, M. Papucci, A. Strumia and T. Volansky, *Dark matter interpretations of the electron/positron excesses after FERMI*, arXiv:0905.0480 [SPIRES].
- [9] N. Arkani-Hamed, D.P. Finkbeiner, T.R. Slatyer and N. Weiner, A theory of dark matter, Phys. Rev. D 79 (2009) 015014 [arXiv:0810.0713] [SPIRES].
- [10] Y. Nomura and J. Thaler, Dark matter through the axion portal, Phys. Rev. D 79 (2009) 075008 [arXiv:0810.5397] [SPIRES].
- [11] See, e.g., H. Murayama, *Physics beyond the standard model and dark matter*, arXiv:0704.2276 [SPIRES].
- [12] S. Shirai, F. Takahashi and T.T. Yanagida, *R-violating decay of Wino dark matter and electron/positron excesses in the PAMELA/Fermi experiments*, *Phys. Lett.* B 680 (2009) 485 [arXiv:0905.0388] [SPIRES].
- [13] C.-H. Chen, C.-Q. Geng and D.V. Zhuridov, Resolving Fermi, PAMELA and ATIC anomalies in split supersymmetry without R-parity, arXiv:0905.0652 [SPIRES].
- [14] M. Ibe, Y. Nakayama, H. Murayama and T.T. Yanagida, Nambu-Goldstone dark matter and cosmic ray electron and positron excess, JHEP 04 (2009) 087 [arXiv:0902.2914] [SPIRES].

- [15] For a review, see, e.g., G.F. Giudice and R. Rattazzi, *Theories with gauge-mediated supersymmetry breaking*, *Phys. Rept.* **322** (1999) 419 [hep-ph/9801271] [SPIRES], and references therein.
- [16] K.-I. Izawa and T. Yanagida, Dynamical supersymmetry breaking in vector-like gauge theories, Prog. Theor. Phys. 95 (1996) 829 [hep-th/9602180] [SPIRES];
 K.A. Intriligator and S.D. Thomas, Dynamical supersymmetry breaking on quantum moduli spaces, Nucl. Phys. B 473 (1996) 121 [hep-th/9603158] [SPIRES].
- [17] J. Bagger, E. Poppitz and L. Randall, The R axion from dynamical supersymmetry breaking, Nucl. Phys. B 426 (1994) 3 [hep-ph/9405345] [SPIRES].
- [18] H.-S. Goh and M. Ibe, *R-axion detection at LHC*, *JHEP* 03 (2009) 049 [arXiv:0810.5773] [SPIRES].
- [19] CHARM collaboration, F. Bergsma et al., Search for axion like particle production in 400 GeV proton-Copper interactions, Phys. Lett. B 157 (1985) 458 [SPIRES].
- [20] J.E. Kim, Light pseudoscalars, particle physics and cosmology, Phys. Rept. **150** (1987) 1 [SPIRES].
- [21] M. Dine and J. Mason, Gauge mediation in metastable vacua, Phys. Rev. D 77 (2008) 016005 [hep-ph/0611312] [SPIRES].
- [22] K. Griest and D. Seckel, Three exceptions in the calculation of relic abundances, Phys. Rev. D 43 (1991) 3191 [SPIRES].
- [23] P. Gondolo and G. Gelmini, Cosmic abundances of stable particles: Improved analysis, Nucl. Phys. B 360 (1991) 145 [SPIRES].
- [24] WMAP collaboration, E. Komatsu et al., Five-year Wilkinson Microwave Anisotropy Probe (WMAP) observations: cosmological interpretation, Astrophys. J. Suppl. 180 (2009) 330
 [arXiv:0803.0547] [SPIRES].
- [25] M. Ibe, H. Murayama and T.T. Yanagida, Breit-Wigner enhancement of dark matter annihilation, Phys. Rev. D 79 (2009) 095009 [arXiv:0812.0072] [SPIRES].
- [26] F.-Y. Cyr-Racine, S. Profumo and K. Sigurdson, Protohalo constraints to the resonant annihilation of dark matter, arXiv:0904.3933 [SPIRES].
- [27] AMS-01 collaboration, M. Aguilar et al., Cosmic-ray positron fraction measurement from 1 GeV to 30 GeV with AMS-01, Phys. Lett. B 646 (2007) 145 [astro-ph/0703154]
 [SPIRES].
- [28] HEAT collaboration, S.W. Barwick et al., Measurements of the cosmic-ray positron fraction from 1 GeV to 50 GeV, Astrophys. J. 482 (1997) L191 [astro-ph/9703192] [SPIRES].
- [29] H.E.S.S. collaboration, F. Aharonian et al., The energy spectrum of cosmic-ray electrons at TeV energies, Phys. Rev. Lett. 101 (2008) 261104 [arXiv:0811.3894] [SPIRES];
 H.E.S.S. collaboration, C.F. Aharonian, Probing the ATIC peak in the cosmic-ray electron spectrum with H.E.S.S, arXiv:0905.0105 [SPIRES].
- [30] S. Shirai, F. Takahashi and T.T. Yanagida, Decaying hidden gaugino as a source of PAMELA/ATIC anomalies, arXiv:0902.4770 [SPIRES].
- [31] J. Hisano, S. Matsumoto, O. Saito and M. Senami, *Heavy Wino-like neutralino dark matter annihilation into antiparticles*, *Phys. Rev.* D 73 (2006) 055004 [hep-ph/0511118] [SPIRES].
- [32] A. Ibarra and D. Tran, Antimatter signatures of gravitino dark matter decay, JCAP 07 (2008) 002 [arXiv:0804.4596] [SPIRES].

- [33] T. Delahaye, R. Lineros, F. Donato, N. Fornengo and P. Salati, Positrons from dark matter annihilation in the galactic halo: theoretical uncertainties, Phys. Rev. D 77 (2008) 063527 [arXiv:0712.2312] [SPIRES].
- [34] J.F. Navarro, C.S. Frenk and S.D.M. White, A universal density profile from hierarchical clustering, Astrophys. J. 490 (1997) 493 [astro-ph/9611107] [SPIRES].
- [35] I.V. Moskalenko and A.W. Strong, Production and propagation of cosmic-ray positrons and electrons, Astrophys. J. 493 (1998) 694 [astro-ph/9710124] [SPIRES].
- [36] E.A. Baltz and J. Edsjo, Positron propagation and fluxes from neutralino annihilation in the halo, Phys. Rev. D 59 (1998) 023511 [astro-ph/9808243] [SPIRES].
- [37] K.I. Izawa, Y. Nomura, K. Tobe and T. Yanagida, Direct-transmission models of dynamical supersymmetry breaking, Phys. Rev. D 56 (1997) 2886 [hep-ph/9705228] [SPIRES].
- [38] Y. Nomura and K. Tobe, Phenomenological aspects of a direct-transmission model of dynamical supersymmetry breaking with the gravitino mass m(3/2) < 1 keV, Phys. Rev. D 58 (1998) 055002 [hep-ph/9708377] [SPIRES].
- [39] M. Ibe and R. Kitano, Gauge mediation in supergravity and gravitino dark matter, Phys. Rev. D 75 (2007) 055003 [hep-ph/0611111] [SPIRES].
- [40] L. Bergstrom, G. Bertone, T. Bringmann, J. Edsjo and M. Taoso, Gamma-ray and radio constraints of high positron rate dark matter models annihilating into new light particles, Phys. Rev. D 79 (2009) 081303 [arXiv:0812.3895] [SPIRES].
- [41] J. Mardon, Y. Nomura and J. Thaler, Cosmic signals from the hidden sector, Phys. Rev. D 80 (2009) 035013 [arXiv:0905.3749] [SPIRES].
- [42] M. Cirelli and P. Panci, Inverse Compton constraints on the dark matter e⁺e⁻ excesses, Nucl. Phys. B 821 (2009) 399 [arXiv:0904.3830] [SPIRES].
- [43] K. Ishiwata, S. Matsumoto and T. Moroi, Cosmic gamma-ray from inverse compton process in unstable dark matter scenario, Phys. Lett. B 679 (2009) 1 [arXiv:0905.4593] [SPIRES].
- [44] M. Kawasaki, K. Kohri and K. Nakayama, Diffuse gamma-ray background and cosmic-ray positrons from annihilating dark matter, Phys. Rev. D 80 (2009) 023517 [arXiv:0904.3626] [SPIRES].
- [45] T.A. Porter and f.t. F.L. Collaboration, Fermi LAT measurements of the diffuse gamma-ray emission at intermediate galactic latitudes, arXiv:0907.0294 [SPIRES].
- [46] See GALPROP Homepage, http://galprop.stanford.edu/.
- [47] T.A. Porter and A.W. Strong, A new estimate of the galactic interstellar radiation field between 0.1 microns and 1000 microns, astro-ph/0507119 [SPIRES].
- [48] O. Adriani et al., A new measurement of the antiproton-to-proton flux ratio up to 100 GeV in the cosmic radiation, Phys. Rev. Lett. 102 (2009) 051101 [arXiv:0810.4994] [SPIRES].
- [49] T. Sjöstrand, S. Mrenna and P. Skands, *PYTHIA* 6.4 physics and manual, *JHEP* 05 (2006) 026 [hep-ph/0603175] [SPIRES].
- [50] C.-R. Chen, M.M. Nojiri, S.C. Park, J. Shu and M. Takeuchi, Dark matter and collider phenomenology of split-UED, JHEP 09 (2009) 078 [arXiv:0903.1971] [SPIRES].